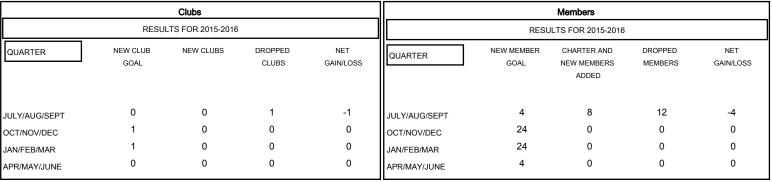


MONTHLY MEMBERSHIP PROGRESS REPORT

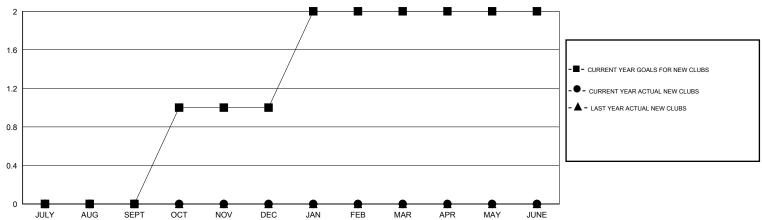
District 26 M1

Results as of: 8/31/2015

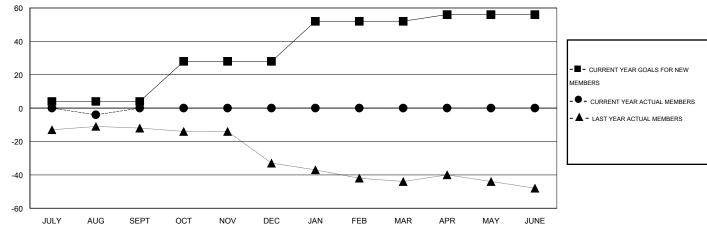
GMT: HAL GRIFFIN LOCATION MISSOURI GMT CA 1



GOALS AND ACTUAL NEW CLUBS CUMULATIVE







DROPPED CLUBS: 1 DROPPED MEMBERS		4 CLUBS OF 44 ADDED 1 OR MORE NEW MEMBERS	GENDER DISTRIBUTION MALE 909 (77.69%) FEMALE 261 (22.31%)		
DECEASED CLUB CANCELLED OTHER	1 0 11	CLICK HERE FOR HEALTH ASSESSMENT DATA	FAMILY UNIT MEMBERS HEAD OF HOUSEHOLD		151 75
TOTAL	12		NON-HEAD OF HOUSEHOLD		76